# Costovertebral angle tenderness | encyclopedia article by TheFreeDictionary

https://encyclopedia.thefreedictionary.com/Costovertebral+angle+tenderness

Correct all you're your grammar errors instantly. Try it now.

## **REVIEWED**By Chris at 10:40 am, Oct 29, 2020

### Costovertebral angle tenderness

Also found in: Acronyms.

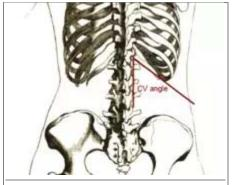
Not to be confused with Murphy's sign, pain on inspiration when the gallbladder is pressed on.

Costovertebral angle tenderness (CVAT), also known as Murphy's punch sign or Pasternacki's sign or Goldflam's sign (Latin: succusio renalis), is a medical test in which pain is elicited by percussion of the area of the back overlying the kidney (the costovertebral angle, an angle made by the vertebral column and the costal margin). The test is positive in people with an infection around the kidney (perinephric abscess), pyelonephritis, hemorrhagic fever with renal syndrome or renal stone. Because the kidney is directly anterior to this area, known as the costovertebral angle, tapping disturbs the inflamed tissue, causing pain.

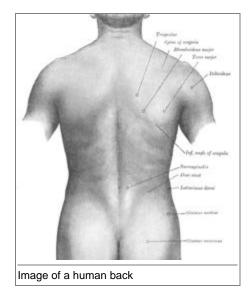
This medical test was first described by the American surgeon John Benjamin Murphy in 1884, but in the Post-Soviet states and Eastern Europe, it is often called Pasternacki's sign, after Belorussian internist Fiodor Ignatjevich Pasternacki (1845–1902), who described it during his rounds in a regional hospital in Minsk in 1888. In Poland it is often called Goldflam's sign, after Polish neurologist Samuel Goldflam, who described it in 1900. [1][2][3][4] In Italy it is called Giordano's test (Manovra di Giordano).

#### References

- A Oh, Timothy T.; Schmitz, Robert L. (1993). The Remarkable surgical practice of John Benjamin Murphy. Urbana: University of Illinois Press. ISBN 0-252-01958-X.
- Musana KA, Yale SH (August 2005). "Murphy's Sign". Clin Med Res. 3 (3): 132. PMC 1237152 d. PMID 16160065. doi:10.3121/cmr.3.3.132.
- 3. ^ Musana K, Yale SH (May 2005). "John Benjamin Murphy (1857 1916)". Clin Med Res. 3 (2): 110–2. PMC 1183442 d. PMID 16012130. doi:10.3121/cmr.3.2.110.
- 4. ^ http://www.whonamedit.com/doctor.cfm/2803.html



The costovertebral angle is located in the back between the 12th rib and the spine




This article is copied from an article on Wikipedia® - the free encyclopedia created and edited by its online user community. The text was not checked or edited by anyone on our staff. Although the vast majority of Wikipedia® encyclopedia articles provide accurate and timely information, please do not assume the accuracy of any particular article. This article is distributed under the terms of GNU Free Documentation License.



Finally, Farlex brings you all the rules of English grammar, all in one place,

1 of 2 10/29/2020, 10:40 AM



explained in simple terms.

The Farlex Grammar Book is available now in paperback and eBook formats on Amazon.com.

Correct all you're your grammar errors instantly. Try it now.

Copyright © 2003-2020 Farlex, Inc

#### Disclaimer

All content on this website, including dictionary, thesaurus, literature, geography, and other reference data is for informational purposes only. This information should not be considered complete, up to date, and is not intended to be used in place of a visit, consultation, or advice of a legal, medical, or any other professional.

2 of 2 10/29/2020, 10:40 AM